

Use of calculators in examinations 2016 - version 1.0

Calculator List

This document should be read in conjunction with the calculator section of "The conduct of IB Diploma Programme examinations" document and other information available on the Online Curriculum Centre. It provides examples of calculators which are recommended for use in IB examinations and those which are prohibited. This list will be updated as and when necessary. It should be noted that these are not definitive lists and teachers should check other models against the information in "The conduct of IB Diploma Programme examinations" document. Schools should also ensure that all calculators used in examinations comply with the regulations.

Recommended calculators

The following models meet the minimum requirements for mathematics subjects and have updated and time-saving functionalities not found on other models.

Texas Instruments	TI 84 Plus – all models	TI 83 Plus	
	TI Nspire (non-CAS), with 84 faceplate	TI 83 Plus silver edition	
	TI Nspire (non-CAS) versions 1.3 or higher	updated to the latest operating system	
	in "Press to Test" mode, with the correct features blocked (see list below)		
	TI Nspire CX (non-CAS) updated to the late mode, with the correct features blocked (see		
Hewlett Packard	HP Prime updated to the latest firmware in "Exam Mode", with the correct features blocked (see list below)		
Casio	FX 9750G Plus or GII	FX 1.0 Plus	
	CFX 9850 Plus	Graph 35 Plus	
	CFX 9950 Plus	Graph 65 Plus	
	FX 9860G /FX 9860G SD /FX 9860G AU	Graph 85 series	
FX 9860GII / FX 9860GII SD / FX 9860G AU PLUS updated to the lat			
	operating system for IB examinations in "Examination Mode"**		
	Graph 75 / Graph 95 updated to the latest operating system for IB examinations		
	in "Examination Mode"**		
	CG series - FXCG10/20 updated to the latest operating system for IB		
	examinations in "Examination Mode"**		

Prohibited calculators

The following models are not allowed in examinations under any circumstances.

Texas Instruments	TI Voyage 200 (all versions)	TI 89 (all versions)	
	TI 92 (all versions)	TI Nspire CAS (all versions)	
	TI Nspire (non-CAS) version 1.1 or version	1.2 or any other version not updated	
	to the latest operating system		
Hewlett Packard	HP 38-95 (all versions)		
Casio	Classpad 300	Graph 100	
	FX 2.0 (all versions)	FX 9970 (all versions)	
	FX 9860GII / FX 9860GII SD / FX 9860G AU PLUS not updated to the latest operating system**		
	Graph 75 / Graph 95 not updated to the latest operating system**		
	CG series - FXCG10/20 not updated to the	e latest operating system**	

^{**} See "Necessary actions with recommended calculators" below for new requirements.



Notes:

- Any devices with unrestricted/candidate accessible WiFi functionality are not permitted.
- Other calculators which have features that do not appear on any of the recommended models are not allowed.
- Candidates may not use or store data/notes, programs or flash (ROM) applications (Apps) in their calculators that may assist them in an examination by removing the need to recall facts or formulae.

Extract from "The conduct of IB Diploma Programme examinations" document

Calculators of the types indicated as suitable are allowed only in the subjects listed in the table below.

Subjects	Calculators	
Business management	A four-function calculator, scientific calculator or GDC is required for all examinations.	
Environmental systems and societies		
Economics HL Paper 3	While all questions requiring a calculator can be answered fully using a four function (plus, minus, multiply, divide) calculator, graphic display calculators (GDCs) are allowed during the examination. The graphing functions on these calculators may assist students and it is therefore recommended that all students are familiar with the use of GDCs.	
Biology	Calculators are not allowed on paper 1. On paper 2 and paper 3, a calculator with the following minimum functionalities is required (a GDC is recommended):	
Chemistry		
Design technology		
Physics	decimal logarithms	
Sports, exercise and health science	• values of x^y and x^{y}	
	• value of π (pi)	
	trigonometric functions	
	inverse trigonometric functions	
	natural logarithms	
	• values of e ^x	
	scientific notation	



Subjects	Calculators	
Mathematical	A GDC with the following minimum functionalities is required on all papers:	
studies SL	draw graphs with any viewing window	
Further	solve equations numerically	
mathematics HL	find a numerical derivative at a point	
	find a numerical definite integral	
	financial package	
	add and multiply and find inverse matrices (further mathematics HL only)	
	find statistical values including:	
	- normal distribution	
	- binomial distribution	
	- Poisson distribution	
	- t-distribution	
	- binomial coefficient $\binom{n}{r}$, nPr	
	- 1 and 2 var stats	
	- chi squared values (including <i>p</i> values)	
	Examiners will set questions assuming that all candidates have a GDC with the minimum functionalities listed here. Candidates using only four-function or scientific calculators, or using a less able GDC, will be at a disadvantage.	
Mathematics SL	Calculators are not allowed for paper 1.	
Mathematics HL	A GDC with the following minimum functionalities is required on all other papers:	
	draw graphs with any viewing window	
	solve equations numerically	
	find a numerical derivative at a point	
	find a numerical definite integral	
	financial package	
	find statistical values including:	
	- normal distribution	
	- binomial distribution	
	- Poisson distribution	
	- t-distribution	
	- binomial coefficient $\binom{n}{r}$, nPr	
	- 1 and 2 var stats	
	- chi squared values (including <i>p</i> values)	
	Examiners will set questions assuming that all candidates have a GDC with the minimum functionalities listed here. Candidates using only four-function or scientific calculators, or using a less able GDC, will be at a disadvantage.	

Necessary actions with recommended calculators

TI Nspire / TI Nspire CX "Press to Test" configurations

Note: Candidates must upgrade their Nspire to the latest operating system to use the "Press to Test" properly. Nspires which have not been updated and put into the correct "Press to Test" mode are not allowed in the examinations. Nspires must be put into "Press to Test" mode immediately before the examination. If done earlier, a candidate must not have access to the calculator between the time it is put into "Press to Test" mode and the examination. Further details about "Press to Test" can be found on the TI website. Older versions may need two upgrades to enable the correct "Press to Test" mode.

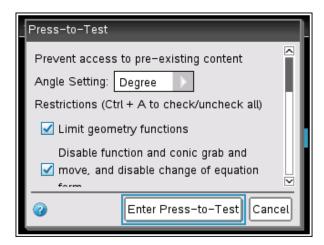
The following options in "Press to Test" mode must be ticked and therefore blocked.

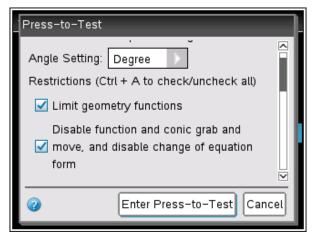
- Limit geometry functions
- Disable function and conic grab and move, and disable change of equation form
- Disable vector functions, including eigenvectors and eigenvalues
- Disable "isPrime" function
- Disable differential equation functionality
- Disable 3D graphing
- Disable implicit graphing, conic templates, conic analysis, and geometric conics

The following options in "Press to Test" mode must be unticked and therefore allowed.

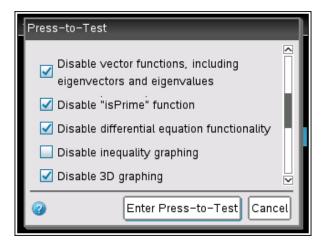
- Disable inequality graphing
- Limit trigonometric functions
- Disable log_bx template and summation functions
- Disable Polynomial Root Finder and Simultaneous Equation Solver

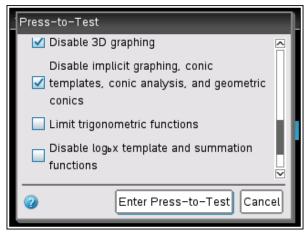
The following screen shots show how to put the Nspire into the correct "Press to Test" mode.

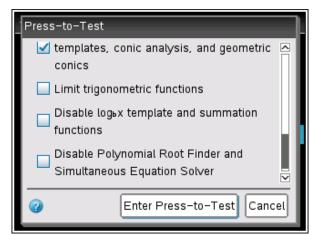












Note: When put in "Press to Test", the angle setting can be set to "Degree" or "Radian" depending on candidate preference.

TI 83 / TI 84 recommended calculators

- 1. Reset all RAM memory.
- 2. Reset Archive Vars (if applicable).
- 3. Remove all Flash (ROM) applications (Apps) except those listed below, where applicable.

App Menu Name	Description	
CBL/CBR	Connectivity/set-up of CBL™ data collection system (Other connectivity Apps for USB-type probes are also acceptable and do not need to be removed.)	
Chinese	Chinese version of Catalog Help	
CtlgHelp	Catalog Help provides easy access to calculator function information	
Dansk	Danish language localizer—this App will translate all prompts, error messages and most functions into Danish	
Deutsch	Language localizer—this App will translate all prompts, error messages and most functions into German	
EasyData	Connectivity App for USB-type data collection probes	
Español	Language localizer—this App will translate all prompts, error messages and most functions into Spanish	
Finance	Finance operations—part of the Operating System	
Français	Language localizer—this App will translate all prompts, error messages and most functions into French	
Italiano	Language localizer—this App will translate all prompts, error messages and most functions into Italian	
Magyar	Language localizer—this App will translate all prompts, error messages and most functions into Hungarian	
Nederlan	Language localizer—this App will translate all prompts, error messages and most functions into Dutch	
Norsk	Language localizer—this App will translate all prompts, error messages and most functions into Norwegian	
Polski	Language localizer—this App will translate all prompts, error messages and most functions into Polish	
PolySmlt	Combination of two programs, one that finds polynomial roots and one that finds solutions to systems of equations. This version is an older version than PolySmlt2.	
PlySmlt2	Combination of two programs, one that finds polynomial roots and one that finds solutions to systems of equations	
Portug	Language localizer—this App will translate all prompts, error messages and most functions into Portuguese	
Suomi	Language localizer—this App will translate all prompts, error messages and most functions into Finnish	
Svenska	Language localizer—this App will translate all prompts, error messages and most functions into Swedish	



HP Prime "Exam Mode" configurations

Note: Candidates must upgrade their Prime to the latest firmware to use the "Exam Mode" properly. Primes which have not been updated and put into the correct "Exam Mode" are not allowed in the examinations. Primes must be put into "Exam Mode" immediately before the examination. If done earlier, a candidate must not have access to the calculator between the time it is put into "Exam Mode" and the examination. Further details about "Exam Mode" can be found on the HP website.

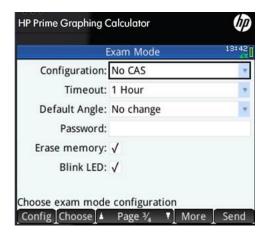
The following options in "Exam Mode" mode must be ticked.

- Erase memory:
- Blink LED:

The following options in "Exam Mode" mode must be ticked and therefore blocked.

- PredX
- PredY
- Linear Solver
- Triangle Solver
- Linear Explorer
- Quadratic Explorer
- Trig Explorer
- Geometry
- Advanced Graphing
- User Apps
- Physics
- CAS
- Notes and Programs
- New Notes and Programs
- Vector
 - CROSS
 - DOT

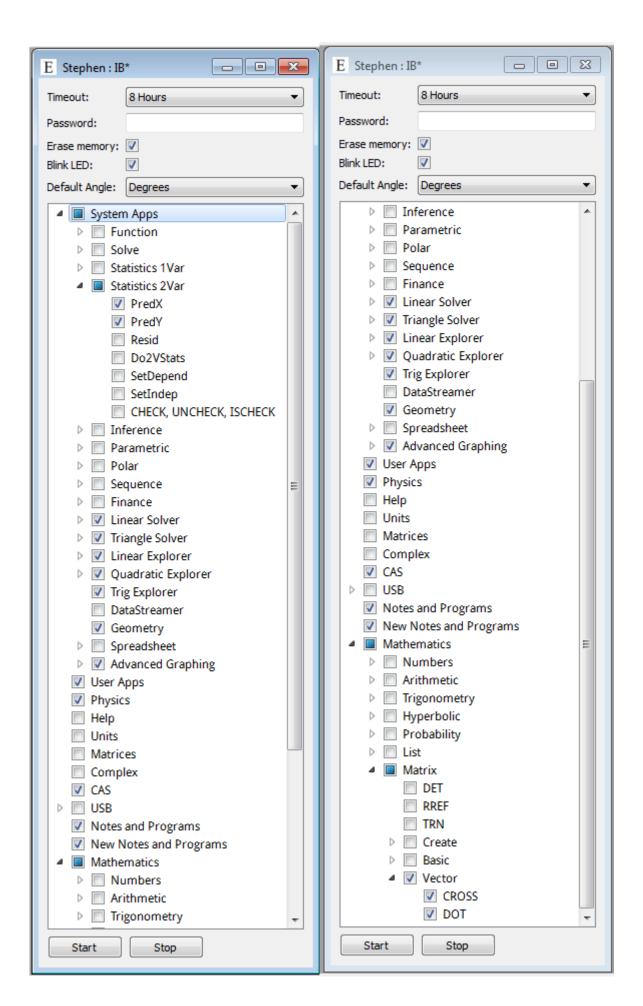
The following screen shots show how to put the Prime into the correct "Exam Mode".



Notes:

- "Timeout" must be set for at least the duration of the examination.
- When put in "Exam Mode", the default angle setting can be set to "Degrees" or "Radians" depending on candidate preference.







Casio

FX 9860GII / FX 9860GII SD / FX 9860G AU PLUS / Graph 75 / Graph 95 / FX CG10 / FX CG20 – Operating system download and "Examination Mode" instructions

Follow this link (http://edu.casio.com/ib/index.html) to the Casio website and follow the instructions to install the required operating system for the IB examinations. This link is also to the user manual for the "Examination Mode" functionality which must be engaged immediately before the examination and continue for the duration of the examination.

Note that updating the operating system for the models named "USB POWER GRAPHIC/GRAPHIQUE USB" is sufficient, there is no need to put these into examination mode. However, all memory must be initialized/reset on these models.

All other recommended Casio calculators

Initialize/reset all memory.

